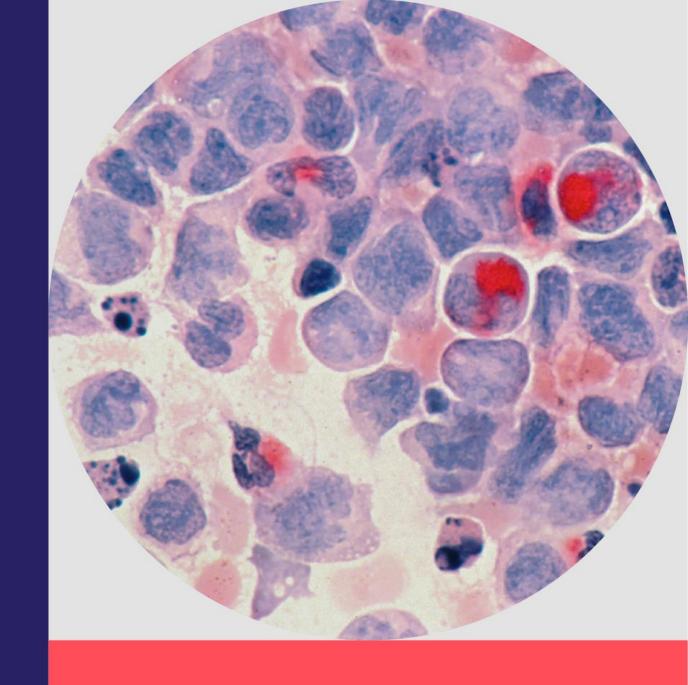
Roivant Overview

J.P. Morgan Healthcare Conference January 8, 2024



roivant

Forward-Looking Statements

This presentation includes forward-looking statements that are subject to substantial risks and uncertainties that could cause actual results to differ materially from those expressed or implied by such statements. All statements other than statements of historical facts contained in this presentation, including statements regarding our future results of operations and financial position, business strategy, potential uses of cash and capital allocation, research and development plans, the anticipated timing, costs, design and conduct of our ongoing and planned preclinical studies and clinical trials for our products and product candidates, including the information presented in this presentation with respect to (i) the ADORING 1 and ADORING 2 topline study results and (ii) initial data from a Phase 1 trial of IMVT-1402 and the potential for IMVT-1402 to be best-in-class with respect to IgG lowering and with respect to albumin and LDL impact, and any commercial potential of our product candidates, are forward-looking statements.

These forward-looking statements are based upon the current expectations and beliefs of our management as of the date of this presentation, and are subject to certain risks and uncertainties that could cause actual results to differ materially from those described in the forward-looking statements. Although we believe that our plans, intentions, expectations and strategies as reflected in or suggested by those forward-looking statements are reasonable, we can give no assurance that the plans, intentions, expectations or strategies will be attained or achieved. Furthermore, actual results may differ materially from those described in the forward-looking statements. The ADORING 1 and ADORING 2 topline study results presented here are based on an initial analysis of key efficacy and safety data and such data may not accurately reflect the complete results of the ADORING 1 and ADORING 2 studies.

These forward-looking statements may be affected by a number of risks, uncertainties and assumptions, including, but not limited to, those risks set forth in the sections captioned "Risk Factors" and "Forward-Looking Statements" of our filings with the U.S. Securities and Exchange Commission, available at www.sec.gov and investor.roivant.com. We operate in a very competitive and rapidly changing environment in which new risks emerge from time to time. These forward-looking statements are based upon the current expectations and beliefs of our management as of the date of this presentation, and are subject to certain risks and uncertainties that could cause actual results to differ materially from those described in the forward-looking statements. Except as required by applicable law, we

assume no obligation to update publicly any forward-looking statements, whether as a result of new information, future events or otherwise.

This presentation includes data for VTAMA as compared to certain other products and product candidates generated from separate, independent studies and that do not come from head-to-head analysis. Differences exist between study or trial designs and subject characteristics and caution should be exercised when comparing data across studies. Data regarding other products and product candidates is based on publicly available information.


VTAMA cream is only FDA-approved for the topical treatment of plaque psoriasis in adults but is under clinical investigation for the treatment of atopic dermatitis in adults and children aged two (2) years old and above.

Disclaimer

This presentation is intended for the investor community only; it is not intended to promote the product candidates referenced herein or otherwise influence healthcare prescribing decisions.



Roivant is a commercial-stage biopharmaceutical company that aims to improve the lives of patients by accelerating the development and commercialization of medicines that matter.



Roivant Made Significant Progress in 2023



Coverage expanded to 83% of commercial lives in October



ADORING 1 and 2 -VTAMA Phase 3 Readouts in AD



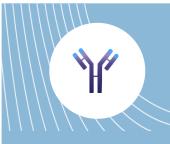
Positive results pave the way to atopic dermatitis market, which is ~4x the size of psoriasis market. AD filing on track for this quarter



RVT-3101 (Anti-TL1A) UC Phase 2b Data

Sale to Roche

Positive final data from global Phase 2b in ulcerative colitis validates best-in-class potential. Sale to Roche closed in 4Q 2023



IMVT-1402 (Next-Gen Anti-FcRn) Initial Human Data



Two potentially best-inclass anti-FcRn antibodies with deeper IgG reduction and simple subQ dosing give flexibility to maximize value across indications



Brepocitinib (TYK2/JAK1) Pivotal Trial Readout in SLE



Brepocitinib did not meet primary endpoint of SRI-4 at week 52 despite observing some of the highest SRI-4 responder rates in an SLE study



Batoclimab Initial
Phase 2 Data in
Graves Disease



Positive results from the initial cohort of patients meaningfully exceeded 50% response rates



Roivant's R&D Productivity in 2023 Matched the Productivity of the Top Global Pharma Companies, at a Fraction of the Cost

Company	Total Phase 2 & Phase 3 Readouts in 2023	Non-Oncology Phase 2 & Phase 3 Readouts in 2023	2022 R&D Expense (\$BN)		
Pharma A	28	3	10.1		
Pharma B	20	6	9.8		
Pharma C	14	6	14.7		
Pharma D	13	8	15.2		
Pharma E	12	9	6.9		
Pharma F	12	9	7.1		
Pharma G	11	2	8.4		
Pharma H	10	7	10.0		
Pharma I	9	7	6.5		
Roivant	7	7	0.6		
Pharma J	7	2	4.6		
Pharma K	7	3	2.9		
Pharma L	6	2	4.8		
Pharma M	5	4	10.4		
Pharma N	4	4	3.4		
Pharma O	2	2	3.0		



Roivant Has A Unique Combination of Capital, Expertise, and Track Record to Maximize Value for Partners and Patients

Immense Financial Strength

- Cash, cash equivalents and restricted cash of \$1.4BN at September 30, 2023, or \$7.0BN after giving effect to cash proceeds from the sale of Telavant, expected proceeds from one-time milestone and the completed Immunovant follow-on offering¹
- Not dependent on capital raises to fund new programs; funded through profitability
- Extraordinarily well-capitalized compared to biotech and pharma peers

Broad Development Expertise & Strong Pipeline

- Six FDA approvals in 10-year history²
- Seven Phase 2 and Phase 3 readouts in 2023, six of which were positive
- Five trial readouts and one registrational filing expected in 2024
- Four ongoing pivotal trials with potential filings in 2025-2026

Flexibility to Optimize Capital Allocation Across Multiple Value Drivers

- Fund broad pipeline & commercialization when supported by strong clinical data
- Partner of choice to develop pharma assets with Vant model driving highquality execution, risk-sharing flexibility and innovative indication expansion
- Ruthlessly economic capital deployment philosophy with opportunity to return excess to shareholders



2024 Will Be a Year of Expansion for Roivant



Deliver Clinical Data for Leading Anti-FcRn Franchise and Announce Development Plans for 1402

Anticipate that deeper IgG suppression may lead to greater efficacy across multiple indications with readouts for batoclimab in CIDP and MG



Advance Clinical
Development In a
Range of
Underappreciated
Pipeline Opportunities

Expect clinical trial readouts for brepocitinib, namilumab and RVT-2001 to inform portfolio expansion decisions



File VTAMA sNDA in AD & Accelerate PsO Revenue Growth

Expect to file sNDA this quarter; accelerate PsO revenue growth through script expansion and GTN yield accretion



Expand Pipeline
Through Mid-LateStage Business
Development

Bolster pipeline through creative, win-win deals with partners, enabled by execution track record and strong balance sheet



Finalize Capital
Allocation Strategy
Across Best Value
Creation
Opportunities

Plan to be prudent and thoughtful; will prioritize optimizing shareholder base for next era of Roivant growth

Roivant has Announced Programs in 3 out of 6 Top Established I&I Markets and in Multiple High-Value Growth Markets

2028 Top US I&I Markets¹

Psoriasis	\$21.5 billion			
Atopic Dermatitis	\$16.7 billion			
Myasthenia Gravis	\$4.0 billion			
Crohn's Disease	\$11.9 billion			
Rheumatoid Arthritis	\$10.2 billion			
Ulcerative Colitis	\$7.0 billion			

Additional Growth Markets

Graves' Disease	~116K US Incident Pop.		
Thyroid Eye Disease	~8-18K New US Cases/Year		
CIDP	~16K US Patients		
Dermatomyositis	~37K US Adults		
Non-Infectious Uveitis	~30K US Incident Pop.		
Pulmonary Sarcoidosis	~180K US Patients		









Charting a Path to a \$10BN+ Inflammation & Immunology Franchise

2024-2026

2026+

Multiple new approvals and 6+ Phase 2 or 3 data readouts including multiple registrational data sets each year

Wave of potential additional approvals across large established I&I and untapped high-value growth markets

Major I&I franchise with \$10BN+ aggregate peak revenue potential

Clear Precedents for Success in High-Value Growth Markets

TEPEZZA for Thyroid Eye Disease VYVGART for Myasthenia Gravis IMBRUVICA for Chronic Lymphocytic Leukemia SOLIRIS for Paroxysmal Nocturnal Hemoglobinuria



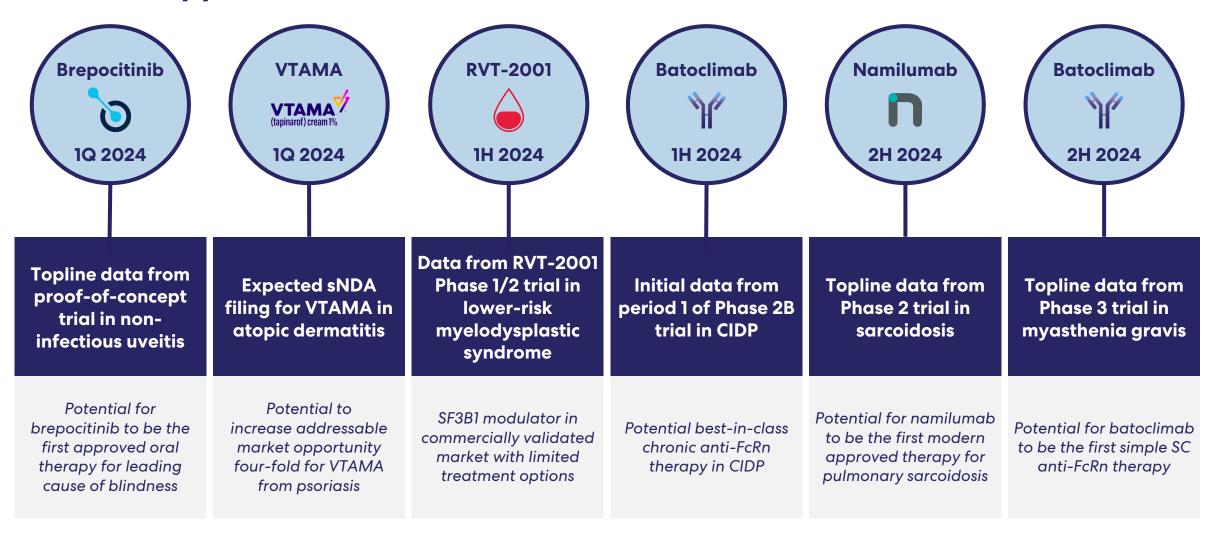
Our Next Chapter is Anchored by Our Robust Late-Stage Pipeline

Exciting late-stage I&I pipeline with six ongoing registrational trials in multi-billion dollar markets

		Modality	Preclinical	Phase 1	Phase 2	Phase 3	Approved
8	VTAMA Psoriasis Dermavant	Topical					•
8	VTAMA Atopic Dermatitis Dermavant	Topical				Completed	
W	BATOCLIMAB Myasthenia Gravis Immunovant	Biologic				•	
Y	BATOCLIMAB Thyroid Eye Disease Immunovant	Biologic				•	
Y	BATOCLIMAB Chronic Inflammatory Demyelinating Polyneuropathy Immunovant	Biologic			•		
W	BATOCLIMAB Graves' Disease Immunovant	Biologic			>		
W	IMVT-1402 Numerous Indications Immunovant	Biologic		•			
ं	BREPOCITINIB Dermatomyositis Priovant	Small Molecule				•	
ं	BREPOCITINIB Other Indications Priovant	Small Molecule			>		
n	NAMILUMAB Sarcoidosis Kinevant	Biologic			•		
	RVT-2001 Transfusion-Dependent Anemia in Patients with Lower-Risk MDS Hemavant	Small Molecule		•			



Clinical Trial Readouts and Milestones Will Drive Significant Potential Value Creation Opportunities in 2024






Consistent Evidence Across Programs and Indications that Greater IgG Reduction Leads to Greater Efficacy*

	Company	Evidence of Greater IgG Reductions Translating to Clinical Benefit
δ	argenx yanssen	Patient-level scatter plot showed that greater IgG declines → greater MG-ADL improvements
TED	M IMMUNOVANT	Greater IgG reduction across arms → higher rates of anti-TSHR antibody reduction and greater clinical response rates
GD	** IMMUNOVANT	Greater IgG reduction across treatment cohorts → higher rates of anti-TSHR autoantibody reduction and numerically higher responses for ATD dose tapering and ATD discontinuation observed
Ē		Greater IgG reduction across arms → greater platelet responses
RA	Janssen J	In those patients with greater IgG reduction → correlation with greater autoAb reduction → correlation with greater clinical response



IMVT-1402 Has Potentially Best-In-Class Attributes to Address Large Unmet Need in Autoimmune Disease

IMVT-1402



Novel, fully human, monoclonal antibody inhibiting FcRn-mediated recycling of IgG



Deep IgG Lowering Initial Phase 1 data suggests deep dose-dependent IgG lowering similar to batoclimab



Favorable Analyte Profile Initial Phase 1 data supports a favorable analyte profile with no or minimal effect on albumin and LDL



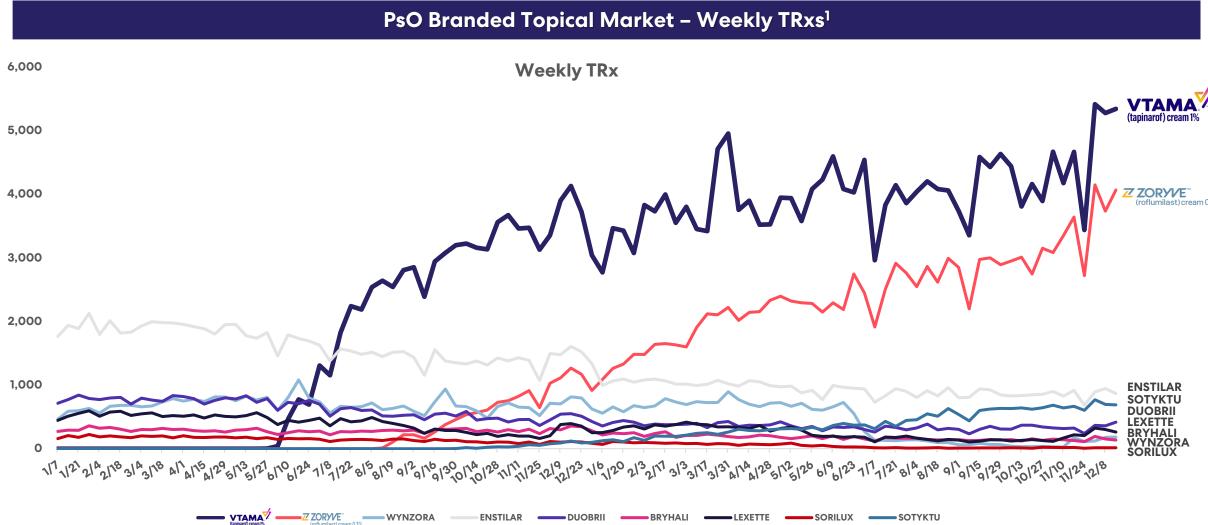
Convenient Administration Formulated for simple subcutaneous injection that may enable self-administration at home



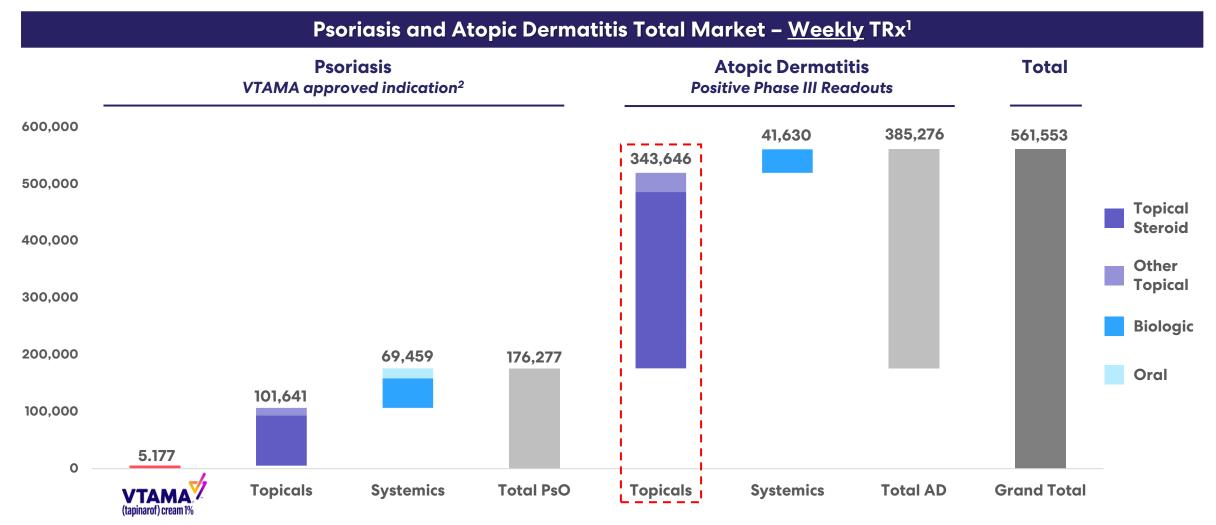
Compelling Patent Protection Pending composition of matter patent expected for IMVT-1402 to 2043*

VTAMA Leads the Other Branded Topicals in Weekly TRx

Over 280,000 VTAMA prescriptions written by approximately 12,800 unique prescribers since launch



AD Data Supports Potential Market Expansion from ~100K Weekly Topical TRx in Psoriasis to ~450K Combined Weekly Topical TRx Market





Source: IQVIA Xponent PlanTrak & NPA. Market data 4-week trailing non-holiday weekly average TRx as of 12/15/2023. Market weekly TRx factored at the product level using ICD-10 code claim analytics.

Pipeline Expansion Enabled By Roivant's Track Record and Balance Sheet

Our partners come from all over the pharmaceutical landscape



We build win-win deals for us and our partners

- 10-Year track record of finding, securing, and developing high-conviction promising drug candidates
- Creative deal structures have led to win-win outcomes for our partners and Roivant
- Shared financial successes with partners has increased collaboration interest with Roivant
- Our balance sheet and execution capabilities make us a uniquely valuable partner



Roivant's Rapid Pace and High-Quality Execution Make us an Attractive **Partner for Pharma**



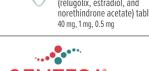
- After identifying LDL/cholesterol elevation with lead agent (batoclimab), rapidly initiated development of follow-on agent (IMVT-1402) specifically designed to avoid LDL/cholesterol or albumin changes
- Within ~2.5 years completed pre-clinical and formulation work, entered clinic, and generated positive Phase 1 data demonstrating IgG suppression in line with best-in-class batoclimab profile but without the LDL/cholesterol elevation



- Successful EOP2 meeting with FDA 2 months following release of Phase 2 topline data in ulcerative colitis, enabling Phase 3 study start within 15 months of in-licensing (and less than one year after Phase 2 completion)
- Signed contracts with CDMO for tech transfer and commercial lots within 1 week of in-licensing timeline to Phase 3 start impacted roughly ~6 months (vs typical 1-2 years)
- Expanded development program with initiation of Phase 2 study in Crohn's disease within 6 months of in-licensing



- Initiated first clinical study within 6 weeks of transaction closing
- Successful EOP2 meeting with FDA to enable Phase 3 study to start 6 months after in-licensing whereas AbbVie's Phase 3 study for elagolix started ~2 years after in-licensing*
- Ran 5 global Phase 3 studies across advanced prostate cancer, uterine fibroids and endometriosis, with FDA approval following sale to Sumitomo



- Operationalized, ran, and completed successful Phase 3 program ~56% faster than Astellas' Phase 3 program for mirabearon**
- Approved by FDA in December 2020



(vibearon) 75 mg

- Operationalized, ran, and completed successful Phase 3 program in plaque psoriasis within ~2 years of in-licensing
- Two pivotal studies run during COVID-19 pandemic; out of 4,500 patient visits, only 16 missed visits



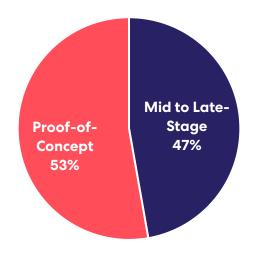
What Do "Roivant-Style" Deals Look Like?

Financial Terms: Modest cash upfronts to preserve capital for development¹

80% 69% **Average Upfront: \$17M** 70% Median: \$7M 60% 50% 40% 30% 25% 20% 10% 6% 0% ≤\$10 \$10-\$30 >\$30 Cash Upfront (\$M)

roivant

Development Stage: Focus on deploying capital across a mix of proof-of-concept and mid to late-stage opportunities¹



ROI² Track Record in Multiple Observable, Successful Cases

- 2019 Sumitomo transaction (sale of 5 **Vants)**: ~\$1.9BN on ~\$400M total investment for ~4.3x ROI3
- **2023 Telayant sale:** ~\$5,2BN on ~\$50M total investment for ~116x ROI4
- **Immunovant**: Roivant ownership stake valued at ~\$3.4BN on ~\$500M total investment for ~6.6x current ROI5
 - + many programs discontinued for datadriven reasons after modest investment
- Based on analysis of drug candidates in-licensed by Roivant, Excludes acquisition of Silicon Therapeutics, Proof-of-concept includes assets in preclinical and Phase 1 stages of development. Mid to late-stage includes Phase 2 and Phase 3 ready assets.
- Return on investment ("ROI") is calculated by taking the (x) total gross proceeds to Roivant from the sale of the Vants (or in the case of Immunovant the public market value of Roivant's ownership interest in Immunovant) and dividing it by (y) Roivant's total investment into the Vants sold. ROI calculations presented in this column were not prepared in accordance with U.S. generally accepted accounting principles (GAAP). These ROI calculations are not, and should not be viewed as, substitutes for financial measures required by U.S. GAAP, have no standardized meaning prescribed by U.S. GAAP and may not be comparable to the calculation of similar measures of other companies
 - For investor audiences only

Current Pharma Operating Environment Leads to Win-Win Opportunities

Large pharmaceutical companies face immediate EPS pressure

Median pharma projected EPS growth of 3% for next 3 years vs. 8% during prior 3¹

Looming patent expirations result in billions of sales at risk

 \sim \$290BN from 2023 through 2030 vs \sim \$150BN in prior 8-year period²

IRA impacts portfolio development strategy

Shorter commercial clock after first approval

Many promising drug candidates will become available, and Roivant uniquely has the track record and capital to successfully develop these important programs



Internal Bloomberg EPS analysis of the top 15 large pharma by 2022 revenue.

Evaluate Pharma, The Patent Winter is Comina, May 25, 2022, Accessed December 7, 2023, https://www.evaluate.com/vantage/articles/insights/other-data/patent-winter-comina,

B. Pharmeeutical Innovation and the Inflation Reduction Act: What can we Learn from the First Half of 2023? ATI Advisory. November 2023. https://atiadvisory.com/resources/wp-content/uploads/2023/11/ATI-Advisory-Pharma-Innovation-and-the

Extraordinary Capital Infusion Creates Financial Flexibility

Roivant will be prudent and thoughtful on capital allocation decisions for post-transaction cash balance



Capitalize Roivant to Profitability

Roivant's current programs are funded to profitability with meaningful capital to spare



Expand Pipeline through Additional Business Development

Provides dedicated capital for proven BD engine to bring in differentiated growth drivers



Potential for Capital Return

Expect to be prudent and thoughtful and prioritize reducing shareholder concentration

Thank you.

